

# OWNER'S MANUAL 3-PERSON AND 4-PERSON CORNER SAUNAS



# TABLE OF CONTENTS

ASSEMBLY TIPS & WARNINGS	3
HEALTH & SAFETY WARNINGS	4
PARTS IDENTIFIER	5
REPLACEMENT PARTS	5, 6, 8, 10, 12
PARTS SCHEMATIC	7, 9, 11, 13
SAUNA ASSEMBLY INSTRUCTIONS	14-19
CONTROL PANEL INSTRUCTIONS	20
MP3 PLAYER INSTRUCTIONS	21
TROUBLESHOOTING GUIDE	22-23
SAUNA USE DISCLAIMER	23
ENJOYING YOUR SAUNA	24
CLEANING AND MAINTENANCE	24
WARRANTY	25-26

NOTE: The information contained in this manual is subject to change without notice.

### **ASSEMBLY TIPS & WARNINGS**

- Before you begin, read all assembly instructions and safety warnings carefully.
- This sauna requires at least 3 adults to complete assembly.



- Remove all of the contents from the boxes and verify that you have all of the parts shown on the Parts Identifier (Page 5) before you begin assembly. Note: Some parts may be pre-installed or pre-assembled.
- This manual is used for the assembly of several sauna models; therefore, some figures or drawings may not look exactly like your product.
- Cover the sauna floor during assembly to avoid staining the unfinished wood surface.
- Retain this owner's manual for future reference.

#### **ELECTRICAL REQUIREMENTS:**

- We recommend consulting a licensed electrician and checking local ordinances before installing ANY sauna.
- These saunas require a 20 amp receptacle. **Note: Electrical modifications may be required to accommodate 20 amp power.**
- Refer to the serial plate on the back of the sauna for complete electrical specifications.
- These saunas require a dedicated circuit no other appliances should share the same outlet with the sauna.



FIRE WARNING: If your sauna is not properly installed by an electrician, it may cause a house fire.


#### **CHOOSING A LOCATION:**

- This sauna should only be placed INDOORS on a dry, level surface.
- There should be a minimum of 5 inches clearance between the sauna and any wall.
- Make sure the main power cord will reach the outlet and remain easy to access.
- The sauna should only be used in a dry location as moisture will damage the wood and electrical components.
- Keep the sauna away from any potential hazards including water sources, flammable objects, and combustible materials.

### **HEALTH & SAFETY WARNINGS**

- 1. Review all instructions and warnings before operating your sauna. A sauna is not a toy. Serious injury may result from negligence, intentional misuse, and failure to follow safety instructions.
- 2. Hyperthermia Danger: Hyperthermia occurs when the body absorbs more heat than it can dissipate. Hyperthermia is a medical emergency and requires immediate treatment to prevent disability or death. It is very important not to allow your body's core temperature to rise above 103°F. Symptoms of hyperthermia include dizziness, lethargy, drowsiness, and fainting. The effects of hyperthermia may include failure to perceive heat, failure to recognize the need to exit the sauna, unawareness of the impending health hazard, physical inability to exit the sauna, and unconsciousness.
- 3. If you are feeling uncomfortable, faint, or dizzy exit the sauna immediately.
- 4. Do not exceed recommended time and temperature guidelines.
- 5. Do not touch or interfere with the temperature sensor on the control panel.
- 6. Do not touch or spray water on the heater elements.
- 7. Do not use the sauna while under the influence of drugs or alcohol.
- 8. Do not sleep inside the sauna.
- 9. Do not use the sauna immediately following strenuous exercise. Allow your body to cool down for 30 minutes before entering the sauna.
- 10. Pets should never be placed inside the sauna.
- 11. Pregnant women, children under the age of 6, the elderly, and infirm should not use the sauna.
- 12. Children over the age of 6 should always be supervised by an adult.
- 13. People with health problems including open wounds, fever, sunburn, or dehydration should not use the sauna.
- 14. People suffering from obesity or with a history of heart disease, low or high blood pressure, circulatory system problems, or diabetes should consult a physician before using the sauna.
- 15. Consult a physician before using the sauna if you take any prescription medications.
- 16. Keep towels and combustible materials away from the heater elements.
- 17. Remove all towels and materials after your sauna session.
- 18. Never leave your sauna unattended while in use.
- 19. Always unplug the sauna and allow it to cool down before performing any cleaning or maintenance.
- 20. Always turn off and unplug the sauna when not in use.

## PARTS IDENTIFIER (NOT TO SCALE)



## **REPLACEMENT PARTS**

The following pages list part numbers specific to each sauna model. In the event that you need replacement parts, use this guide to reference the part number. It is important to use only replacement parts specified by the manufacturer. The use of unauthorized substitutes may damage your sauna or cause electrical hazards resulting in injury or fire, and will void the warranty. **For replacement parts, please call 1-800-759-0977.** 

# REPLACEMENT PARTS (CONT.)

## SA1312 HUDSON BAY 3-PERSON CEDAR CORNER SAUNA

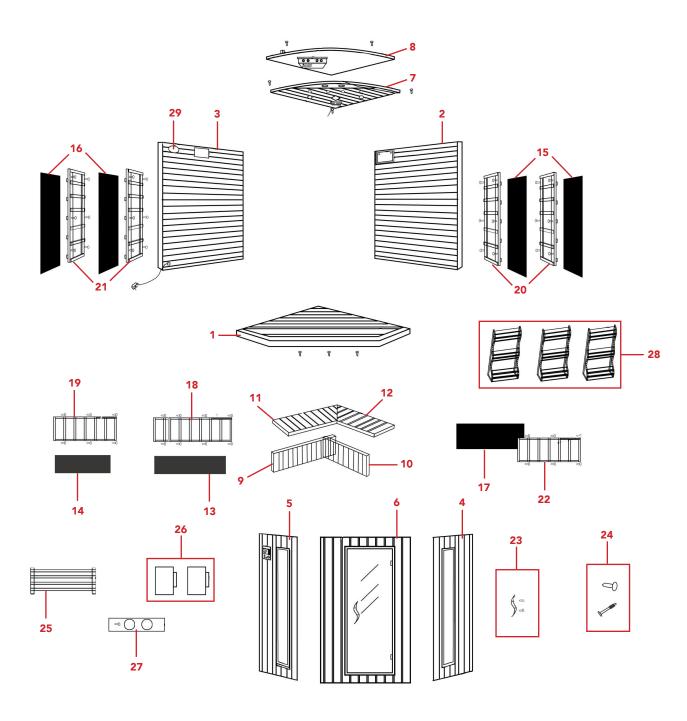
FLOOR	REF. #	DESCRIPTION	PART NUMBER	QTY.
3         LEFT BACK SAUNA WALL         SAP30224         1           4         RIGHT FRONT WALL         SAP30234         1           5         LEFT FRONT WALL         SAP30214         1           6         FRONT FANEL WITH GLASS DOOR         SAP30214         1           7         ROOF         SAP30255         1           8         ROOF COVER         SAP3026         1           9         BENCH HEATER PANEL - LONG         SAP31244         1           10         BENCH HEATER PANEL - SHORT         SAP31244         1           11         BENCH SEAT - SHORT         SAP3123         1           12         BENCH SEAT - SHORT         SAP3123         1           13         180W HEATER ELEMENT - SHORT BENCH         SAP70595         1           14         180W HEATER ELEMENT - SHORT BENCH         SAP2422         2           15         330W HEATER ELEMENT - SHORT BENCH         SAP70595         1           16         330W HEATER ELEMENT - SHORT BENCH         SAP2422         2           17         125W HEATER ELEMENT - COVER SHORT BENCH         SAP2422         2           18         HEATER ELEMENT COVER - SHORT BENCH         SAP70593         1           19	1	FLOOR	SAP3119	1
4 RIGHT FRONT WALL 5 LEFT FRONT WALL 5 LEFT FRONT WALL 6 FRONT PANEL WITH GLASS DOOR 7 SAP30214 1 1 7 ROOF 8 SAP30255 1 SAP30255 1 SAP30265 1 SAP30265 1 SAP30265 1 SAP30265 1 SAP30266 1 SAP30265 1 SAP30266 1 SAP3027 1 SAP70596 1 SAP3023 1 SAP3027 1 S	2	RIGHT BACK SAUNA WALL	SAP31174	1
5         LEFT FRONT WALL         SAP3014         1           6         FRONT PARL WITH GLASS DOOR         SAP30134         1           7         ROOF         SAP30255         1           8         ROOF COVER         SAP3026         1           9         BENCH HEATER PANEL - LONG         SAP31244         1           10         BENCH HEATER PANEL - SHORT         SAP30596         1           11         BENCH SEAT - LONG         SAP3121         1           12         BENCH SEAT - SHORT         SAP3123         1           13         180W HEATER ELEMENT - LONG BENCH         SAP70595         1           14         180W HEATER ELEMENT - SHORT BENCH         SAP70595         1           15         330W HEATER ELEMENT - RICHT BACK WALL         SAP2422         2           16         330W HEATER ELEMENT - FLOOR         SAP70597         1           18         HEATER SELEMENT - FLOOR         SAP70597         1           19         HEATER SELEMENT COVER - LONG BENCH         SAP70597         1           19         HEATER SELEMENT COVER - LONG BENCH         SAP3120         1           20         HEATER SELEMENT COVER - SHORT BENCH         SAP3120         1           21	3	LEFT BACK SAUNA WALL	SAP30224	1
6 FRONT PANEL WITH GLASS DOOR SAP31134 1 7 ROOF SAP30255 1 8 ROOF COVER SAP30265 1 9 BENCH HEATER PANEL - LONG SAP3026 1 10 BENCH HEATER PANEL - SHORT SAP70596 1 11 BENCH SEAT - LONG SAP3124 1 12 BENCH SEAT - SHORT SAP3023 1 13 180W HEATER ELEMENT - LONG BENCH SAP3123 1 14 180W HEATER ELEMENT - SHORT SAP70595 1 15 330W HEATER ELEMENT - SHORT BENCH SAP2420 1 16 330W HEATER ELEMENT - HIGHT BACK WALL SAP2422 2 16 330W HEATER ELEMENT - LONG BENCH SAP70597 1 18 HEATER ELEMENT - LONG BENCH SAP70597 1 18 HEATER ELEMENT - LONG BENCH SAP70597 1 19 HEATER ELEMENT COVER - LONG BENCH SAP70597 1 19 HEATER ELEMENT COVER - LONG BENCH SAP70597 1 10 HEATER ELEMENT COVER - SHORT BENCH SAP70593 2 20 HEATER ELEMENT COVER - LONG BENCH SAP70593 2 21 HEATER ELEMENT COVER - LONG BENCH SAP70593 2 22 HEATER ELEMENT COVER - LONG BENCH SAP70599 1 23 DOOR HANDLE SAP70598 1 24 2-IN (SOMM) SCREWS SAP2411 8 24 1-1/2-IN (40MM) SCREWS SAP2411 8 24 1-1/2-IN (40MM) SCREWS SAP2411 10 24 3/4-IN (20MM) SCREWS SAP2411 10 25 MAGAZINE RACK SAP2414 1 26 CUP HOLDERS SAP240 1 27 DOUBLE TOWEL HOOK SAP240 1 28 BACKRESTS SAP2414 1 29 OXYGEN IONIZER SAP240 1 20 OXYGEN IONIZER SAP240 1 21 GLASS DOOR SAP2457 1 22 DOOR HINGES SAP2407 1 24 BUCKLES SAP2415 2 25 MAIN POWER CABLE SAP2407 1 26 MAIN POWER CABLE SAP2407 1 27 DOUBLE TOWEL HOOK SAP2407 1 28 BACKRESTS SAP2415 2 29 OXYGEN IONIZER SAP2409 1 29 OXYGEN IONIZER SAP2409 1 20 OXYGEN IONIZER SAP2409 1 20 OXYGEN IONIZER SAP2409 1 21 MAIN POWER CABLE SAP2407 1 22 MAIN POWER SUPPLY RECEPTACLE SAP2407 1 23 CIRCUIT BOARD POWER SUPPLY BOX SAP2409 1 24 CIRCUIT BOARD POWER SUPPLY BOX SAP2409 1 25 MAIN POWER SUPPLY RECEPTACLE SAP2407 1 26 CIRCUIT BOARD POWER SUPPLY BOX SAP2481 1 27 POWER BOX SAP2409 1 28 BACKESTS SAP2409 1 29 POWER SUPPLY RECEPTACLE SAP2409 1 20 CIRCUIT BOARD POWER SUPPLY BOX SAP2409 1 20 CIRCUIT BOARD POWER SUPPLY BOX SAP2409 1 21 THE PERATURE SENSOR SAP2411 1 21 THE PERATUR	4	RIGHT FRONT WALL	SAP30234	1
7         ROOF         SAP30255         1           8         ROOF COVER         SAP3026         1           9         BENCH HEATER PANEL - LONG         SAP31244         1           10         BENCH HEATER PANEL - SHORT         SAP70596         1           11         BENCH SEAT - LONG         SAP3121         1           12         BENCH SEAT - SHORT         SAP3123         1           13         180W HEATER ELEMENT - LONG BENCH         SAP70595         1           14         180W HEATER ELEMENT - LONG BENCH         SAP2420         1           15         330W HEATER ELEMENT - FLORT BENCH         SAP2422         2           16         330W HEATER ELEMENT - LEFT BACK WALL         SAP2422         2           17         125W HEATER ELEMENT - COVER - RIGHT BACK WALL         SAP70597         1           18         HEATER ELEMENT COVER - LONG BENCH         SAP70597         1           19         HEATER ELEMENT COVER - SHORT BENCH         SAP3120         1           19         HEATER ELEMENT COVER - SHORT BENCH         SAP3200         1           20         HEATER ELEMENT COVER - SHORT BENCH         SAP3200         1           21         HEATER ELEMENT COVER - SHORT BENCH         SAP20593	5	LEFT FRONT WALL	SAP30214	1
8         ROOF COVER         SAP3026         1           9         BENCH HEATER PANEL - SHORT         SAP31244         1           10         BENCH HEATER PANEL - SHORT         SAP3121         1           11         BENCH SEAT - LONG         SAP3121         1           12         BENCH SEAT - SHORT         SAP3123         1           13         180W HEATER ELEMENT - LONG BENCH         SAP3123         1           14         180W HEATER ELEMENT - SHORT BENCH         SAP2420         1           15         330W HEATER ELEMENT - SHORT BENCH         SAP2422         2           16         330W HEATER ELEMENT - LOOR         SAP70597         1           18         HEATER ELEMENT - LOVER - SHORT BENCH         SAP70597         1           19         HEATER ELEMENT COVER - SHORT BENCH         SAP70594         1           20         HEATER ELEMENT COVER - SHORT BENCH         SAP3120         1           21         HEATER ELEMENT COVER - SHORT BENCH         SAP3120         1           22         HEATER ELEMENT COVER - SHORT BENCH         SAP3120         1           23         DOOR HANDLE         SAP3120         1           24         HEATER ELEMENT COVER - FLOOR         SAP2413         1 SET	6	FRONT PANEL WITH GLASS DOOR	SAP31134	1
9         BENCH HEATER PANEL - LONG         SAP31244         1           10         BENCH HEATER PANEL - SHORT         SAP0596         1           11         BENCH SEAT - LONG         SAP3121         1           12         BENCH SEAT - SHORT         SAP3123         1           13         180W HEATER ELEMENT - SHORT BENCH         SAP3123         1           14         180W HEATER ELEMENT - SHORT BENCH         SAP2420         1           15         330W HEATER ELEMENT - RIGHT BACK WALL         SAP2422         2           16         330W HEATER ELEMENT - LEFT BACK WALL         SAP2422         2           17         125W HEATER ELEMENT - LEFT BACK WALL         SAP70597         1           18         HEATER ELEMENT COVER - LONG BENCH         SAP70594         1           19         HEATER ELEMENT COVER - SHORT BENCH         SAP3120         1           20         HEATER ELEMENT COVER - SHORT BENCH         SAP3120         1           21         HEATER ELEMENT COVER - SHORT BENCH         SAP70593         2           22         HEATER ELEMENT COVER - SHORT WALL         SAP70593         2           23         DOR HANDLE         SAP2411         8           24         1. (SOMM) SCREWS         SAP2411 <td>7</td> <td>ROOF</td> <td>SAP30255</td> <td>1</td>	7	ROOF	SAP30255	1
10   BENCH HEATER PANEL - SHORT   SAP70596   1     11   BENCH SEAT - LONG   SAP3121   1     12   BENCH SEAT - SHORT   SAP3123   1     13   180W HEATER ELEMENT - LONG BENCH   SAP70595   1     14   180W HEATER ELEMENT - SHORT BENCH   SAP70595   1     15   330W HEATER ELEMENT - SHORT BENCH   SAP2420   1     15   330W HEATER ELEMENT - LEFT BACK WALL   SAP2422   2     16   330W HEATER ELEMENT - LEFT BACK WALL   SAP2422   2     17   125W HEATER ELEMENT - FLOOR   SAP70597   1     18   HEATER ELEMENT COVER - LONG BENCH   SAP70597   1     19   HEATER ELEMENT COVER - LONG BENCH   SAP3120   1     19   HEATER ELEMENT COVER - SHORT BENCH   SAP3120   1     20   HEATER ELEMENT COVER - RIGHT BACK WALL   SAP70593   2     21   HEATER ELEMENT COVER - FLOOR   SAP70593   2     22   HEATER ELEMENT COVER - FLOOR   SAP70593   2     23   DOOR HANDLE   SAP2413   1   SET     24   2-IN (SOMM) SCREWS   SAP2411   8     24   1-I/2-IN (40MM) SCREWS   SAP2411   10     24   3/4-IN (20MM) SCREWS   SAP2411   10     24   3/4-IN (20MM) SCREWS   SAP2411   10     25   MAGAZINE RACK   SAP2414   1     26   CUP HOLDERS   SAP2414   1     26   CUP HOLDERS   SAP2414   1     26   CUP HOLDERS   SAP2414   2     27   DOUBLE TOWEL HOOK   SAP2409   1     4   GLASS DOOR   SAP2457   1     5   DOOR MAGNETS   SAP24154   2     5   WORGEN SAP24154   2     6   CUP HOLDERS   SAP24154   2     7   DOUR MAGNETS   SAP24154   2     8   BACKRESTS   SAP24154   2     9   OXYGEN IONIZER   SAP2409   1     * DOOR MAGNETS   SAP2407   1     * DOOR MAGNETS   SAP2407   1     * POWER SUPPLY RECEPTACLE   SAP2407   1     * CIRCUIT BOARD POWER SUPPLY BOX   SAP24514   1     * CIRCUIT BOARD POWER SUPPLY BOX   SAP24514   1     * EICHMET SENSOR   SAP25314   1	8	ROOF COVER	SAP3026	1
111         BENCH SEAT - LONG         SAP3121         1           12         BENCH SEAT - SHORT         SAP3123         1           13         180W HEATER ELEMENT - LONG BENCH         SAP70595         1           14         180W HEATER ELEMENT - SHORT BENCH         SAP2420         1           15         330W HEATER ELEMENT - RIGHT BACK WALL         SAP2422         2           16         330W HEATER ELEMENT - GLEMENT - RIGHT BACK WALL         SAP70597         1           18         HEATER ELEMENT COVER - LONG BENCH         SAP70597         1           19         HEATER ELEMENT COVER - LONG BENCH         SAP70597         1           20         HEATER ELEMENT COVER - SHORT BENCH         SAP3120         1           21         HEATER ELEMENT COVER - SHORT BENCH         SAP3320         2           21         HEATER ELEMENT COVER - LEFT BACK WALL         SAP70593         2           22         HEATER ELEMENT COVER - LEFT BACK WALL         SAP70593         2           23         DOOR HANDLE         SAP2413         1 SET           24         2-HEATER ELEMENT COVER - FLOOR         SAP2413         1 SET           24         2-HI (SOMM) SCREWS         SAP2411         8           24         2-HI (SOMM) SCREWS <td>9</td> <td>BENCH HEATER PANEL - LONG</td> <td>SAP31244</td> <td>1</td>	9	BENCH HEATER PANEL - LONG	SAP31244	1
12         BENCH SEAT - SHORT         SAP3123         1           13         180W HEATER ELEMENT - LONG BENCH         SAP70595         1           14         180W HEATER ELEMENT - SHORT BENCH         SAP2420         1           15         330W HEATER ELEMENT - RIGHT BACK WALL         SAP2422         2           16         330W HEATER ELEMENT - LEFT BACK WALL         SAP2422         2           17         125W HEATER ELEMENT - FLOOR         SAP70597         1           18         HEATER ELEMENT COVER - LONG BENCH         SAP70594         1           19         HEATER ELEMENT COVER - SHORT BENCH         SAP3120         1           20         HEATER ELEMENT COVER - SHORT BENCH         SAP3120         1           21         HEATER ELEMENT COVER - SHORT BENCH         SAP3120         1           22         HEATER ELEMENT COVER - SHORT BENCH         SAP3120         1           23         DOOR HANDLE         SAP70593         2           24         HEATER ELEMENT COVER - SHORT BENCH         SAP2413         1 SET           23         DOOR HANDLE         SAP2413         1 SET           24         1-1/12-IN (40MI) SCREWS         SAP2411         1           24         2-IN (50MM) SCREWS         SAP2411 </td <td>10</td> <td>BENCH HEATER PANEL - SHORT</td> <td>SAP70596</td> <td>1</td>	10	BENCH HEATER PANEL - SHORT	SAP70596	1
13       180W HEATER ELEMENT - SHORT BENCH       SAP70595       1         14       180W HEATER ELEMENT - SHORT BENCH       SAP2420       1         15       330W HEATER ELEMENT - ISCHT BACK WALL       SAP2422       2         16       330W HEATER ELEMENT - ISCHT BACK WALL       SAP2422       2         17       125W HEATER ELEMENT - CLORG       SAP70597       1         18       HEATER ELEMENT COVER - SHORT BENCH       SAP70594       1         19       HEATER ELEMENT COVER - SHORT BENCH       SAP3120       1         20       HEATER ELEMENT COVER - SHORT BENCH       SAP70593       2         21       HEATER ELEMENT COVER - SHORT BENCH       SAP70593       2         22       HEATER ELEMENT COVER - SHORT BACK WALL       SAP70593       2         23       DOOR HANDLE       SAP70598       1         23       DOOR HANDLE       SAP2411       8         24       2-I.Y. SIMM) SCREWS       SAP2411       8         24       2-I.Y. SIMM) SCREWS       SAP2411       3         25       MAGAZINE RACK       SAP2411       1         26       CUP HOLDERS       SAP2414       1         27       DOUBLE TOWEL HOOK       SAP2400       1	11	BENCH SEAT - LONG	SAP3121	1
14       180W HEATER ELEMENT - SHORT BENCH       SAP2420       1         15       330W HEATER ELEMENT - RIGHT BACK WALL       SAP2422       2         16       330W HEATER ELEMENT - LEFT BACK WALL       SAP2422       2         17       125W HEATER ELEMENT - FLOOR       SAP70597       1         18       HEATER ELEMENT COVER - LONG BENCH       SAP70594       1         19       HEATER ELEMENT COVER - SHORT BENCH       SAP3120       1         20       HEATER ELEMENT COVER - RIGHT BACK WALL       SAP70593       2         21       HEATER ELEMENT COVER - FLOOR       SAP70593       2         22       HEATER ELEMENT COVER - FLOOR       SAP70598       1         23       DOOR HANDLE       SAP2413       1 SET         24       2-IN (50MM) SCREWS       SAP2411       8         24       2-IN (50MM) SCREWS       SAP2411       10         24       2-IN (40MM) SCREWS       SAP2411       35         25       MAGAZINE RACK       SAP2411       35         25       MAGAZINE RACK       SAP2414       1         26       CUP HOLDERS       SAP2440       1         27       DOUBLE TOWEL HOOK       SAP2460       1         28	12	BENCH SEAT - SHORT	SAP3123	1
15         330W HEATER ELEMENT - RIGHT BACK WALL         SAP2422         2           16         330W HEATER ELEMENT - LEFT BACK WALL         SAP2422         2           17         125W HEATER ELEMENT - LEFT BACK WALL         SAP70597         1           18         HEATER ELEMENT COVER - LONG BENCH         SAP70594         1           19         HEATER ELEMENT COVER - RIGHT BACK WALL         SAP70593         2           20         HEATER ELEMENT COVER - RIGHT BACK WALL         SAP70593         2           21         HEATER ELEMENT COVER - LEFT BACK WALL         SAP70593         2           22         HEATER ELEMENT COVER - FLOOR         SAP70598         1           23         DOOR HANDLE         SAP2413         1 SET           24         2-IN (50MM) SCREWS         SAP2411         8           24         2-IN (50MM) SCREWS         SAP2411         10           24         3'4-IN (20MM) SCREWS         SAP2411         10           24         3'4-IN (20MM) SCREWS         SAP2411         3           25         MAGAZINE RACK         SAP2414         1           26         CUP HOLDERS         SAP2444         2           27         DOUBLE TOWEL HOOK         SAP2440         1      <	13	180W HEATER ELEMENT - LONG BENCH	SAP70595	1
16         330W HEATER ELEMENT - LEFT BACK WALL         SAP2422         2           17         125W HEATER ELEMENT - FLOOR         SAP70597         1           18         HEATER ELEMENT COVER - LONG BENCH         SAP70594         1           19         HEATER ELEMENT COVER - SHORT BENCH         SAP3120         1           20         HEATER ELEMENT COVER - RIGHT BACK WALL         SAP70593         2           21         HEATER ELEMENT COVER - LEFT BACK WALL         SAP70593         2           22         HEATER ELEMENT COVER - FLOOR         SAP70598         1           23         DOOR HANDLE         SAP2413         1 SET           24         2-IN (50MM) SCREWS         SAP2411         8           24         1-1/2-IN (40MM) SCREWS         SAP2411         10           24         3'4-IN (20MM) SCREWS         SAP2411         3           25         MAGAZINE RACK         SAP2411         1           26         CUP HOLDERS         SAP2444         2           27         DOUBLE TOWEL HOOK         SAP2440         1           28         BACKRESTS         SAP2412         3           29         OXYGEN IONIZER         SAP24574         1           *         GLASS DOO	14	180W HEATER ELEMENT - SHORT BENCH	SAP2420	1
17         125W HEATER ELEMENT - FLOOR         SAP70597         1           18         HEATER ELEMENT COVER - LONG BENCH         SAP70594         1           19         HEATER ELEMENT COVER - SHORT BENCH         SAP3120         1           20         HEATER ELEMENT COVER - RIGHT BACK WALL         SAP70593         2           21         HEATER ELEMENT COVER - LEFT BACK WALL         SAP70593         2           22         HEATER ELEMENT COVER - FLOOR         SAP70593         2           22         HEATER ELEMENT COVER - FLOOR         SAP70593         2           23         DOOR HANDLE         SAP2413         1 SET           24         2-IN (50MM) SCREWS         SAP2411         8           24         1-1/2-IN (40MM) SCREWS         SAP2411         10           24         3/4-IN (20MM) SCREWS         SAP2411         10           24         3/4-IN (20MM) SCREWS         SAP2411         10           25         MAGAZINE RACK         SAP2414         1           26         CUP HOLDERS         SAP2444         2           27         DOUBLE TOWEL HOOK         SAP2460         1           28         BACKRESTS         SAP2409         1           *         GLASS DOO	15	330W HEATER ELEMENT - RIGHT BACK WALL	SAP2422	2
18         HEATER ELEMENT COVER - LONG BENCH         SAP70594         1           19         HEATER ELEMENT COVER - SHORT BENCH         SAP3120         1           20         HEATER ELEMENT COVER - RIGHT BACK WALL         SAP70593         2           21         HEATER ELEMENT COVER - LEFT BACK WALL         SAP70593         2           22         HEATER ELEMENT COVER - FLOOR         SAP70598         1           23         DOOR HANDLE         SAP2413         1 SET           24         2-IN (50MM) SCREWS         SAP2411         8           24         1-1/2-IN (40MM) SCREWS         SAP2411         10           24         3/4-IN (20MM) SCREWS         SAP2411         35           25         MAGAZINE RACK         SAP2414         1           26         CUP HOLDERS         SAP2444         2           27         DOUBLE TOWEL HOOK         SAP2440         2           28         BACKRESTS         SAP2412         3           29         OXYGEN IONIZER         SAP2409         1           *         GLASS DOOR         SAP24574         1           *         DOOR HINGES         SAP24574         1           *         DOOR HINGES         SAP2607 <t< td=""><td>16</td><td>330W HEATER ELEMENT - LEFT BACK WALL</td><td>SAP2422</td><td>2</td></t<>	16	330W HEATER ELEMENT - LEFT BACK WALL	SAP2422	2
19         HEATER ELEMENT COVER - SHORT BENCH         SAP3120         1           20         HEATER ELEMENT COVER - RIGHT BACK WALL         SAP70593         2           21         HEATER ELEMENT COVER - LEFT BACK WALL         SAP70593         2           22         HEATER ELEMENT COVER - LEFT BACK WALL         SAP70598         1           23         DOOR HANDLE         SAP2413         1 SET           24         2-IN (50MM) SCREWS         SAP2411         8           24         1-1/2-IN (40MM) SCREWS         SAP2411         10           24         3/4-IN (20MM) SCREWS         SAP2411         10           25         MAGAZINE RACK         SAP2411         1           26         CUP HOLDERS         SAP2444         2           27         DOUBLE TOWEL HOOK         SAP2440         1           28         BACKRESTS         SAP2412         3           29         OXYGEN IONIZER         SAP2412         3           29         OXYGEN IONIZER         SAP2409         1           *         GLASS DOOR         SAP24574         1           *         DOOR MAGNETS         SAP24154         2           *         DOOR HINGES         SAP2607         9	17	125W HEATER ELEMENT - FLOOR	SAP70597	1
20       HEATER ELEMENT COVER - RIGHT BACK WALL       SAP70593       2         21       HEATER ELEMENT COVER - LEFT BACK WALL       SAP70593       2         22       HEATER ELEMENT COVER - FLOOR       SAP70598       1         23       DOOR HANDLE       SAP2413       1 SET         24       2-IN (50MM) SCREWS       SAP2411       8         24       1-1/2-IN (40MM) SCREWS       SAP2411       10         24       3/4-IN (20MM) SCREWS       SAP2411       10         24       3/4-IN (20MM) SCREWS       SAP2411       10         25       MAGAZINE RACK       SAP2411       1         26       CUP HOLDERS       SAP2444       2         27       DOUBLE TOWEL HOOK       SAP2460       1         28       BACKRESTS       SAP2412       3         29       OXYGEN IONIZER       SAP2409       1         *       GLASS DOOR       SAP24574       1         *       DOOR MAGNETS       SAP24574       1         *       DOOR HINGES       SAP2407       9         *       BUCKLES       SAP2607       9         *       VENTILATION COVER       SAP2401       1         *       PO	18	HEATER ELEMENT COVER - LONG BENCH	SAP70594	1
21       HEATER ELEMENT COVER - LEFT BACK WALL       SAP70593       2         22       HEATER ELEMENT COVER - FLOOR       SAP70598       1         23       DOOR HANDLE       SAP2413       1 SET         24       2-IN (50MM) SCREWS       SAP2411       8         24       1-1/2-IN (40MM) SCREWS       SAP2411       10         24       3/4-IN (20MM) SCREWS       SAP2411       35         25       MAGAZINE RACK       SAP2414       1         26       CUP HOLDERS       SAP2444       2         27       DOUBLE TOWEL HOOK       SAP2460       1         28       BACKRESTS       SAP2412       3         29       OYYGEN IONIZER       SAP2409       1         *       GLASS DOOR       SAP24574       1         *       DOOR MAGNETS       SAP25371       2         *       DOOR HINGES       SAP24574       1         *       BUCKLES       SAP2607       9         *       VENTILATION COVER       SAP2607       9         *       VENTILATION COVER       SAP24071       1         *       POWER BOX       SAP24071       1         *       POWER BOX       SAP24073 </td <td>19</td> <td>HEATER ELEMENT COVER - SHORT BENCH</td> <td>SAP3120</td> <td>1</td>	19	HEATER ELEMENT COVER - SHORT BENCH	SAP3120	1
22         HEATER ELEMENT COVER - FLOOR         SAP70598         1           23         DOOR HANDLE         SAP2413         1 SET           24         2-IN (50MM) SCREWS         SAP2411         8           24         1-1/2-IN (40MM) SCREWS         SAP2411         10           24         3/4-IN (20MM) SCREWS         SAP2411         35           25         MAGAZINE RACK         SAP2414         1           26         CUP HOLDERS         SAP2444         2           27         DOUBLE TOWEL HOOK         SAP2460         1           28         BACKRESTS         SAP2412         3           29         OXYGEN IONIZER         SAP2409         1           *         GLASS DOOR         SAP24574         1           *         DOOR MAGNETS         SAP25371         2           *         DOOR HINGES         SAP25371         2           *         DOOR HINGES         SAP2407         9           *         VENTILATION COVER         SAP2407         9           *         VENTILATION COVER         SAP24071         1           *         POWER BOX         SAP24073         1           *         POWER SUPPLY RECEPTACLE	20	HEATER ELEMENT COVER - RIGHT BACK WALL	SAP70593	2
23         DOOR HANDLE         SAP2413         1 SET           24         2-IN (50MM) SCREWS         SAP2411         8           24         1-1/2-IN (40MM) SCREWS         SAP2411         10           24         3/4-IN (20MM) SCREWS         SAP2411         35           25         MAGAZINE RACK         SAP2414         1           26         CUP HOLDERS         SAP2444         2           27         DOUBLE TOWEL HOOK         SAP2460         1           28         BACKRESTS         SAP2412         3           29         OXYGEN IONIZER         SAP2409         1           *         GLASS DOOR         SAP24574         1           *         DOOR MAGNETS         SAP24574         1           *         DOOR HINGES         SAP24154         2           *         BUCKLES         SAP24154         2           *         BUCKLES         SAP2607         9           *         VENTILATION COVER         SAP70592         1           *         MAIN POWER CABLE         SAP24071         1           *         POWER BOX         SAP24073         1           *         CIRCUIT BOARD POWER SUPPLY BOX         SAP24281 </td <td>21</td> <td>HEATER ELEMENT COVER - LEFT BACK WALL</td> <td>SAP70593</td> <td>2</td>	21	HEATER ELEMENT COVER - LEFT BACK WALL	SAP70593	2
24       2-IN (50MM) SCREWS       SAP2411       8         24       1-1/2-IN (40MM) SCREWS       SAP2411       10         24       3/4-IN (20MM) SCREWS       SAP2411       35         25       MAGAZINE RACK       SAP2414       1         26       CUP HOLDERS       SAP2444       2         27       DOUBLE TOWEL HOOK       SAP2460       1         28       BACKRESTS       SAP2412       3         29       OXYGEN IONIZER       SAP2409       1         *       GLASS DOOR       SAP24574       1         *       DOOR MAGNETS       SAP25371       2         *       DOOR HINGES       SAP24154       2         *       DOOR HINGES       SAP2607       9         *       VENTILATION COVER       SAP2607       9         *       VENTILATION COVER       SAP24071       1         *       POWER BOX       SAP24071       1         *       POWER BOX       SAP24071       1         *       POWER SUPPLY RECEPTACLE       SAP24073       1         *       CIRCUIT BOARD POWER SUPPLY BOX       SAP24281       1         *       CIRCUIT BOARD POWER SUPPLY BOX       SAP25	22	HEATER ELEMENT COVER - FLOOR	SAP70598	1
24       1-1/2-IN (40MM) SCREWS       SAP2411       10         24       3/4-IN (20MM) SCREWS       SAP2411       35         25       MAGAZINE RACK       SAP2414       1         26       CUP HOLDERS       SAP2444       2         27       DOUBLE TOWEL HOOK       SAP2460       1         28       BACKRESTS       SAP2412       3         29       OXYGEN IONIZER       SAP2409       1         *       GLASS DOOR       SAP24574       1         *       DOOR MAGNETS       SAP25371       2         *       DOOR HINGES       SAP25371       2         *       DOOR HINGES       SAP24154       2         *       DOURLES       SAP2607       9         *       VENTILATION COVER       SAP70592       1         *       MAIN POWER CABLE       SAP2704       1         *       POWER BOX       SAP24071       1         *       POWER SUPPLY RECEPTACLE       SAP24073       1         *       CIRCUIT BOARD POWER SUPPLY BOX       SAP24281       1         *       CIRCUIT BOARD POWER SUPPLY BOX       SAP24281       1         *       25 AMP OVERCURRENT PROTECTOR <t< td=""><td>23</td><td>DOOR HANDLE</td><td>SAP2413</td><td>1 SET</td></t<>	23	DOOR HANDLE	SAP2413	1 SET
24       3/4-IN (20MM) SCREWS       SAP2411       35         25       MAGAZINE RACK       SAP2414       1         26       CUP HOLDERS       SAP2444       2         27       DOUBLE TOWEL HOOK       SAP2460       1         28       BACKRESTS       SAP2412       3         29       OXYGEN IONIZER       SAP2409       1         *       GLASS DOOR       SAP24574       1         *       DOOR MAGNETS       SAP24574       1         *       DOOR HINGES       SAP25371       2         *       DOOR HINGES       SAP24154       2         *       DOOR HINGES       SAP2407       9         *       VENTILATION COVER       SAP2607       9         *       VENTILATION COVER       SAP27092       1         *       MAIN POWER CABLE       SAP2704       1         *       POWER BOX       SAP24071       1         *       POWER SUPPLY RECEPTACLE       SAP24073       1         *       CIRCUIT BOARD POWER SUPPLY BOX       SAP24281       1         *       CIRCUIT BOARD POWER SUPPLY BOX       SAP25314       1         *       TEMPERATURE SENSOR       SAP25314 <td>24</td> <td>2-IN (50MM) SCREWS</td> <td>SAP2411</td> <td>8</td>	24	2-IN (50MM) SCREWS	SAP2411	8
25       MAGAZINE RACK       SAP2414       1         26       CUP HOLDERS       SAP2444       2         27       DOUBLE TOWEL HOOK       SAP2460       1         28       BACKRESTS       SAP2412       3         29       OXYGEN IONIZER       SAP2409       1         *       GLASS DOOR       SAP24574       1         *       DOOR MAGNETS       SAP25371       2         *       DOOR HINGES       SAP24154       2         *       DOOR HINGES       SAP2607       9         *       VENTILATION COVER       SAP70592       1         *       VENTILATION COVER       SAP2704       1         *       MAIN POWER CABLE       SAP2704       1         *       POWER BOX       SAP24071       1         *       POWER SUPPLY RECEPTACLE       SAP24073       1         *       CIRCUIT BOARD POWER SUPPLY BOX       SAP24281       1         *       25 AMP OVERCURRENT PROTECTOR       SAP70591       1         *       TEMPERATURE SENSOR       SAP25314       1	24	1-1/2-IN (40MM) SCREWS	SAP2411	10
26       CUP HOLDERS       SAP2444       2         27       DOUBLE TOWEL HOOK       SAP2460       1         28       BACKRESTS       SAP2412       3         29       OXYGEN IONIZER       SAP2409       1         *       GLASS DOOR       SAP24574       1         *       DOOR MAGNETS       SAP25371       2         *       DOOR HINGES       SAP24154       2         *       BUCKLES       SAP2607       9         *       VENTILATION COVER       SAP2607       9         *       WAIN POWER CABLE       SAP2704       1         *       POWER BOX       SAP24071       1         *       POWER SUPPLY RECEPTACLE       SAP24073       1         *       CIRCUIT BOARD POWER SUPPLY BOX       SAP24281       1         *       25 AMP OVERCURRENT PROTECTOR       SAP70591       1         *       TEMPERATURE SENSOR       SAP25314       1	24	3/4-IN (20MM) SCREWS	SAP2411	35
27       DOUBLE TOWEL HOOK       SAP2460       1         28       BACKRESTS       SAP2412       3         29       OXYGEN IONIZER       SAP2409       1         *       GLASS DOOR       SAP24574       1         *       DOOR MAGNETS       SAP25371       2         *       DOOR HINGES       SAP25371       2         *       BUCKLES       SAP24154       2         *       BUCKLES       SAP2607       9         *       VENTILATION COVER       SAP70592       1         *       MAIN POWER CABLE       SAP2704       1         *       POWER BOX       SAP24071       1         *       POWER SUPPLY RECEPTACLE       SAP24073       1         *       CIRCUIT BOARD POWER SUPPLY BOX       SAP24281       1         *       25 AMP OVERCURRENT PROTECTOR       SAP70591       1         *       TEMPERATURE SENSOR       SAP25314       1	25	MAGAZINE RACK	SAP2414	1
28       BACKRESTS       SAP2412       3         29       OXYGEN IONIZER       SAP2409       1         *       GLASS DOOR       SAP24574       1         *       DOOR MAGNETS       SAP25371       2         *       DOOR HINGES       SAP24154       2         *       BUCKLES       SAP2607       9         *       VENTILATION COVER       SAP70592       1         *       MAIN POWER CABLE       SAP2704       1         *       POWER BOX       SAP24071       1         *       POWER SUPPLY RECEPTACLE       SAP24073       1         *       CIRCUIT BOARD POWER SUPPLY BOX       SAP24281       1         *       25 AMP OVERCURRENT PROTECTOR       SAP70591       1         *       TEMPERATURE SENSOR       SAP25314       1	26	CUP HOLDERS	SAP2444	2
29       OXYGEN IONIZER       SAP2409       1         *       GLASS DOOR       SAP24574       1         *       DOOR MAGNETS       SAP25371       2         *       DOOR HINGES       SAP24154       2         *       BUCKLES       SAP2607       9         *       VENTILATION COVER       SAP70592       1         *       MAIN POWER CABLE       SAP2704       1         *       POWER BOX       SAP24071       1         *       POWER SUPPLY RECEPTACLE       SAP24073       1         *       CIRCUIT BOARD POWER SUPPLY BOX       SAP24281       1         *       25 AMP OVERCURRENT PROTECTOR       SAP70591       1         *       TEMPERATURE SENSOR       SAP25314       1	27	DOUBLE TOWEL HOOK	SAP2460	1
*       GLASS DOOR       SAP24574       1         *       DOOR MAGNETS       SAP25371       2         *       DOOR HINGES       SAP24154       2         *       BUCKLES       SAP2607       9         *       VENTILATION COVER       SAP70592       1         *       MAIN POWER CABLE       SAP2704       1         *       POWER BOX       SAP24071       1         *       POWER SUPPLY RECEPTACLE       SAP24073       1         *       CIRCUIT BOARD POWER SUPPLY BOX       SAP24281       1         *       25 AMP OVERCURRENT PROTECTOR       SAP70591       1         *       TEMPERATURE SENSOR       SAP25314       1	28	BACKRESTS	SAP2412	3
* DOOR MAGNETS SAP25371 2  * DOOR HINGES SAP24154 2  * BUCKLES SAP2607 9  * VENTILATION COVER SAP70592 1  * MAIN POWER CABLE SAP2704 1  * POWER BOX SAP24071 1  * POWER SUPPLY RECEPTACLE SAP24073 1  * CIRCUIT BOARD POWER SUPPLY BOX SAP24281 1  * 25 AMP OVERCURRENT PROTECTOR SAP70591 1  * TEMPERATURE SENSOR SAP25314 1	29	OXYGEN IONIZER	SAP2409	1
*       DOOR HINGES       SAP24154       2         *       BUCKLES       SAP2607       9         *       VENTILATION COVER       SAP70592       1         *       MAIN POWER CABLE       SAP2704       1         *       POWER BOX       SAP24071       1         *       POWER SUPPLY RECEPTACLE       SAP24073       1         *       CIRCUIT BOARD POWER SUPPLY BOX       SAP24281       1         *       25 AMP OVERCURRENT PROTECTOR       SAP70591       1         *       TEMPERATURE SENSOR       SAP25314       1	*	GLASS DOOR	SAP24574	1
*         BUCKLES         SAP2607         9           *         VENTILATION COVER         SAP70592         1           *         MAIN POWER CABLE         SAP2704         1           *         POWER BOX         SAP24071         1           *         POWER SUPPLY RECEPTACLE         SAP24073         1           *         CIRCUIT BOARD POWER SUPPLY BOX         SAP24281         1           *         25 AMP OVERCURRENT PROTECTOR         SAP70591         1           *         TEMPERATURE SENSOR         SAP25314         1	*	DOOR MAGNETS	SAP25371	2
*       VENTILATION COVER       SAP70592       1         *       MAIN POWER CABLE       SAP2704       1         *       POWER BOX       SAP24071       1         *       POWER SUPPLY RECEPTACLE       SAP24073       1         *       CIRCUIT BOARD POWER SUPPLY BOX       SAP24281       1         *       25 AMP OVERCURRENT PROTECTOR       SAP70591       1         *       TEMPERATURE SENSOR       SAP25314       1	*	DOOR HINGES	SAP24154	2
*       MAIN POWER CABLE       SAP2704       1         *       POWER BOX       SAP24071       1         *       POWER SUPPLY RECEPTACLE       SAP24073       1         *       CIRCUIT BOARD POWER SUPPLY BOX       SAP24281       1         *       25 AMP OVERCURRENT PROTECTOR       SAP70591       1         *       TEMPERATURE SENSOR       SAP25314       1	*	BUCKLES	SAP2607	9
*         POWER BOX         SAP24071         1           *         POWER SUPPLY RECEPTACLE         SAP24073         1           *         CIRCUIT BOARD POWER SUPPLY BOX         SAP24281         1           *         25 AMP OVERCURRENT PROTECTOR         SAP70591         1           *         TEMPERATURE SENSOR         SAP25314         1	*	VENTILATION COVER	SAP70592	1
* POWER SUPPLY RECEPTACLE SAP24073 1  * CIRCUIT BOARD POWER SUPPLY BOX SAP24281 1  * 25 AMP OVERCURRENT PROTECTOR SAP70591 1  * TEMPERATURE SENSOR SAP25314 1	*	MAIN POWER CABLE	SAP2704	1
* CIRCUIT BOARD POWER SUPPLY BOX SAP24281 1  * 25 AMP OVERCURRENT PROTECTOR SAP70591 1  * TEMPERATURE SENSOR SAP25314 1	*	POWER BOX	SAP24071	1
* 25 AMP OVERCURRENT PROTECTOR SAP70591 1  * TEMPERATURE SENSOR SAP25314 1	*	POWER SUPPLY RECEPTACLE	SAP24073	1
* TEMPERATURE SENSOR SAP25314 1	*	CIRCUIT BOARD POWER SUPPLY BOX	SAP24281	1
	*	25 AMP OVERCURRENT PROTECTOR	SAP70591	1
* CONTROL PANEL SAP2406 1	*	TEMPERATURE SENSOR	SAP25314	1
	*	CONTROL PANEL	SAP2406	1
* COLOR THERAPY CONTROL PANEL SAP3112 1	*	COLOR THERAPY CONTROL PANEL	SAP3112	1
* CONTROL PANEL MP3 SAP7105 1	*	CONTROL PANEL MP3	SAP7105	1
* SPEAKERS SAP2416 2	*	SPEAKERS	SAP2416	2
* INTERIOR LIGHT & FIXTURE SAP2604 1	*	INTERIOR LIGHT & FIXTURE	SAP2604	1
* EXTERIOR LIGHT & FIXTURE SAP2604 1	*	EXTERIOR LIGHT & FIXTURE	SAP2604	1
* COLOR THERAPY LIGHT SAP2410 1	*	COLOR THERAPY LIGHT	SAP2410	1
* COLOR THERAPY LIGHT WOODEN FRAME SAP3016 1	*	COLOR THERAPY LIGHT WOODEN FRAME	SAP3016	1

<sup>\*</sup>Pre-installed

## **PARTS SCHEMATIC**

### SA1312

This drawing is for illustrative purposes only. It will not match your sauna exactly, but will indicate the location of similar parts. Illustrations are not to scale.



# REPLACEMENT PARTS (CONT.)

## SA2412DX SANTA FE 3-PERSON HEMLOCK CORNER SAUNA

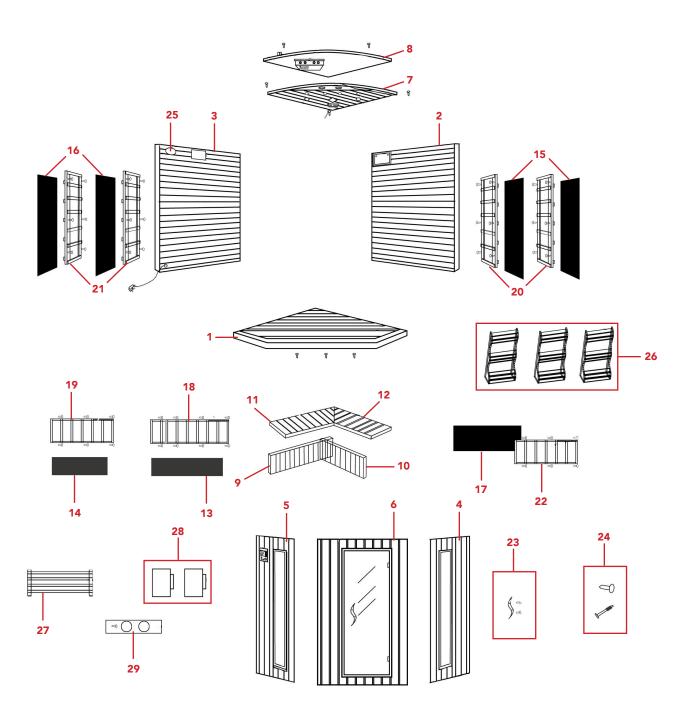
REF. #	DESCRIPTION	PART NUMBER	QTY.
1	FLOOR	SAP3119	1
2	RIGHT BACK SAUNA WALL	SAP31174	1
3	LEFT BACK SAUNA WALL	SAP31154	1
4	RIGHT FRONT WALL	SAP31164	1
5	LEFT FRONT WALL	SAP31144	1
6	FRONT PANEL WITH GLASS DOOR	SAP31134	1
7	ROOF	SAP31185	1
8	ROOF COVER	SAP3026	1
9	BENCH HEATER PANEL - LONG	SAP31244	1
10	BENCH HEATER PANEL - SHORT	SAP70603	1
11	BENCH SEAT - LONG	SAP3121	1
12	BENCH SEAT - SHORT	SAP3123	1
13	180W HEATER ELEMENT - LONG BENCH	SAP70602	1
14	180W HEATER ELEMENT - SHORT BENCH	SAP2420	1
15	330W HEATER ELEMENT - RIGHT BACK WALL	SAP2422	2
16	330W HEATER ELEMENT - LEFT BACK WALL	SAP2422	2
17	125W HEATER ELEMENT - FLOOR	SAP70604	1
18	HEATER ELEMENT COVER - LONG BENCH	SAP70601	1
19	HEATER ELEMENT COVER - SHORT BENCH	SAP3120	1
20	HEATER ELEMENT COVER - RIGHT BACK WALL	SAP70600	2
21	HEATER ELEMENT COVER - LEFT BACK WALL	SAP70600	2
22	HEATER ELEMENT COVER - FLOOR	SAP70605	1
23	DOOR HANDLE	SAP2413	1 SET
24	2-IN (50MM) SCREWS	SAP2411	8
24	1-1/2-IN (40MM) SCREWS	SAP2411	10
24	3/4-IN (20MM) SCREWS	SAP2411	35
25	OXYGEN IONIZER	SAP2409	1
26	BACKRESTS	SAP2412	3
27	MAGAZINE RACK	SAP2414	1
28	CUP HOLDERS	SAP2444	2
29	DOUBLE TOWEL HOOK	SAP2460	1
*	GLASS DOOR	SAP24574	1
*	DOOR MAGNETS	SAP25371	2
*	DOOR HINGES	SAP24154	2
*	BUCKLES	SAP2607	9
*	VENTILATION COVER	SAP70599	1
*	MAIN POWER CABLE	SAP2704	1
*	POWER BOX	SAP24071	1
*	POWER SUPPLY RECEPTACLE	SAP24073	1
*	CIRCUIT BOARD POWER SUPPLY BOX	SAP24281	1
*	25 AMP OVERCURRENT PROTECTOR	SAP70591	1
*	TEMPERATURE SENSOR	SAP25314	1
*	CONTROL PANEL	SAP2406	1
*	COLOR THERAPY CONTROL PANEL	SAP2417	1
*	CONTROL PANEL MP3	SAP7105	1
*	SPEAKERS	SAP2416	2
*	INTERIOR LIGHT & FIXTURE	SAP2604	1
*	EXTERIOR LIGHT & FIXTURE	SAP2604	1
*	COLOR THERAPY LIGHT	SAP2410	1
*	COLOR THERAPY LIGHT WOODEN FRAME	SAP3016	1

<sup>\*</sup>Pre-installed

## **PARTS SCHEMATIC**

## SA2412DX

This drawing is for illustrative purposes only. It will not match your sauna exactly, but will indicate the location of similar parts. Illustrations are not to scale.



# **REPLACEMENT PARTS (CONT.)**

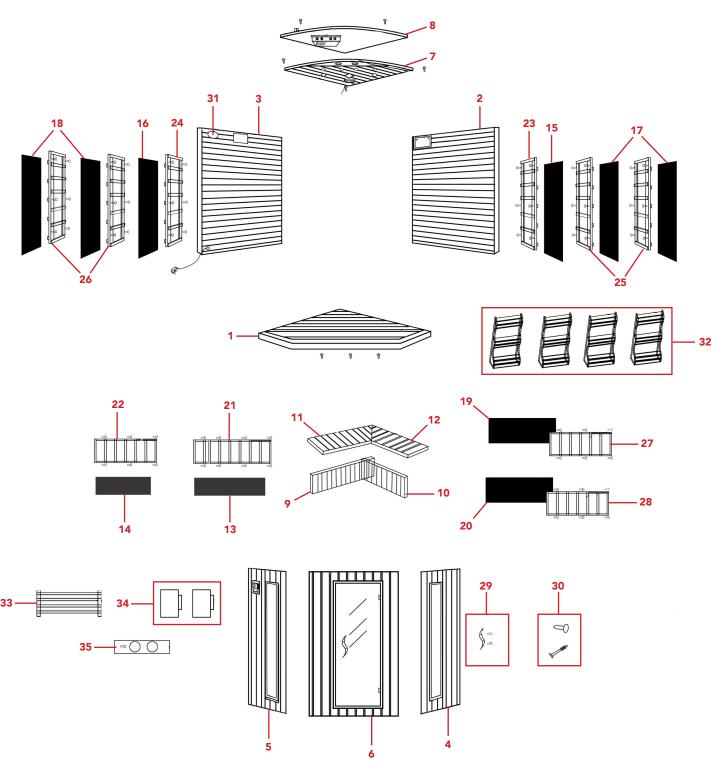
## SA1320 WHISTLER 4-PERSON CEDAR CORNER SAUNA

REF. #	DESCRIPTION	PART NUMBER	QTY.
1	SAUNA FLOOR	SAP3050	1
2	RIGHT BACK SAUNA WALL	SAP30474	1
3	LEFT BACK SAUNA WALL	SAP30454	1
4	RIGHT FRONT WALL	SAP30464	1
5	LEFT FRONT WALL	SAP30444	1
6	FRONT PANEL WITH GLASS DOOR	SAP30434	1
7	ROOF	SAP30485	1
8	ROOF COVER	SAP3049	1
9	BENCH HEATER PANEL - LONG	SAP30534	1
10	BENCH HEATER PANEL - SHORT	SAP30554	1
11	BENCH SEAT - LONG	SAP3052	1
12	BENCH SEAT - SHORT	SAP3052 SAP3054	1
			1
13	180W HEATER ELEMENT - LONG BENCH	SAP2419	1
14	180W HEATER ELEMENT - SHORT BENCH	SAP2419	1
15	330W HEATER ELEMENT - RIGHT BACK WALL	SAP2422	1
16	330W HEATER ELEMENT - LEFT BACK WALL	SAP2422	1
17	225W HEATER ELEMENT - RIGHT BACK WALL	SAP2421	2
18	225W HEATER ELEMENT - LEFT BACK WALL	SAP2421	2
19	180W HEATER ELEMENT - FLOOR	SAP70573	1
20	80W HEATER ELEMENT - FLOOR	SAP2420	1
21	HEATER ELEMENT COVER - LONG BENCH	SAP70572	1
22	HEATER ELEMENT COVER - SHORT BENCH	SAP70571	1
23	HEATER ELEMENT COVER - 300W RIGHT BACK WALL	SAP70569	1
24	HEATER ELEMENT COVER - 300W LEFT BACK WALL	SAP70569	1
25	HEATER ELEMENT COVER - 225W RIGHT BACK WALL	SAP70570	2
26	HEATER ELEMENT COVER - 225W LEFT BACK WALL	SAP70570	2
27	HEATER ELEMENT COVER - 180W FLOOR	SAP70574	1
28	HEATER ELEMENT COVER - 80W FLOOR	SAP70574	1
29	DOOR HANDLE	SAP3011	1 SET
30	2" (50MM) SCREWS	SAP2411	8
30	1-1/2" (40MM) SCREWS	SAP2411	10
30	1-1/8" (30MM) SCREWS	SAP2411	8
30	3/4" (20MM) SCREWS	SAP2411	35
31	OXYGEN IONIZER	SAP2409	1
32	BACKRESTS	SAP3010	4
33	MAGAZINE RACK	SAP3014	1
33 34		SAP3014 SAP3013	
34 35	CUP HOLDERS		2
35 *	DOUBLE TOWEL RACK	SAP3015	1
*	GLASS DOOR	SAP24574	1
*	DOOR MAGNETS	SAP25371	2
*	DOOR HINGES	SAP24151	2
*	GLASS CLIPS	SAP2537	2
*	BUCKLES	SAP2607	9
*	VENTILATION COVER	SAP70568	1
*	MAIN POWER CABLE	SAP2704	1
*	POWER BOX	SAP24071	1
*	POWER SUPPLY RECEPTACLE	SAP24073	1
*	CIRCUIT BOARD	SAP2428	1
*	25 AMP OVERCURRENT PROTECTOR	SAP2530	1
*	TEMPERATURE SENSOR	SAP25314	1
*	CONTROL PANEL	SAP2406	1
*	COLOR THERAPY CONTROL PANEL	SAP3112	1
*	MP3 PLAYER/BLUETOOTH	SAP7105	1
*	SPEAKERS	SAP2416	2
*	INTERIOR LIGHT	SAP2604	4
*	EXTERIOR LIGHT	SAP2604	2
*	COLOR THERAPY LIGHT	SAP2410	1
*	COLOR THERAPY LIGHT WOODEN FRAME	SAP3016	1
	COLOR THEIR I LIGHT WOODLIN HOWE	3/ (1 30 10	!

## **PARTS SCHEMATIC**

### SA1320

This drawing is for illustrative purposes only. It will not match your sauna exactly, but will indicate the location of similar parts. Illustrations are not to scale.



# **REPLACEMENT PARTS (CONT.)**

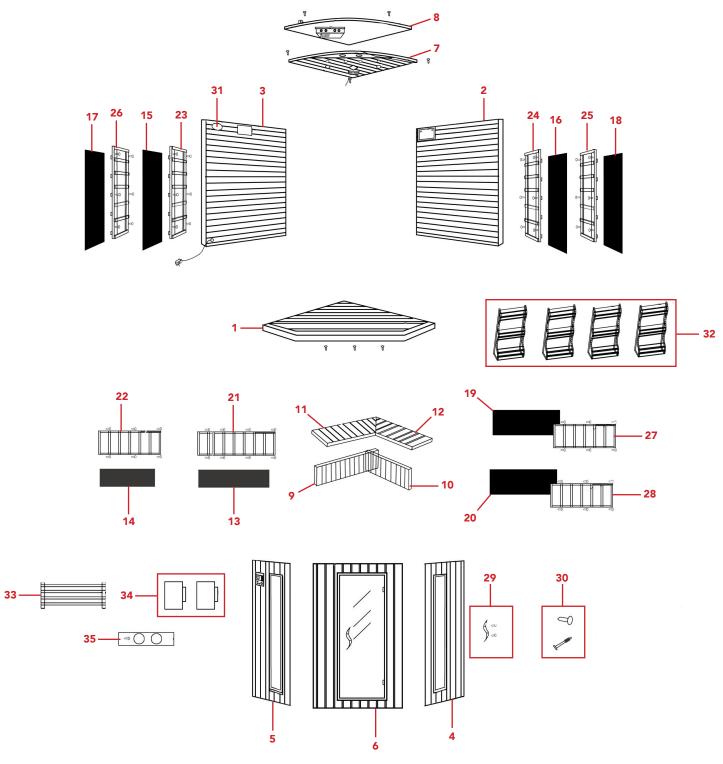
## SA2420DX TUSCON 4-PERSON HEMLOCK CORNER SAUNA

REF. #	DESCRIPTION	PART NUMBER	QTY.
1	FLOOR	SAP3106	1
2	RIGHT BACK SAUNA WALL	SAP31044	1
3	LEFT BACK SAUNA WALL	SAP31024	1
4	RIGHT FRONT WALL	SAP31034	1
5	LEFT FRONT WALL	SAP31014	1
6	FRONT PANEL WITH GLASS DOOR	SAP31004	1
7	ROOF	SAP31055	1
8	ROOF COVER	SAP3049	1
9	BENCH HEATER PANEL - LONG	SAP31094	1
10	BENCH HEATER PANEL - SHORT	SAP31114	1
11	BENCH SEAT - LONG	SAP3108	1
12	BENCH SEAT - SHORT	SAP3110	1
13	180W HEATER ELEMENT - LONG BENCH	SAP2419	1
14	180W HEATER ELEMENT - SHORT BENCH	SAP2419	1
15	330W HEATER ELEMENT - LEFT BACK WALL	SAP2422	1
16	330W HEATER ELEMENT - RIGHT BACK WALL	SAP2422	1
17	225W HEATER ELEMENT - LEFT BACK WALL	SAP2421	2
18	225W HEATER ELEMENT - RIGHT BACK WALL	SAP2421	2
19	180W HEATER ELEMENT - FLOOR	SAP70588	1
20	80W HEATER ELEMENT - FLOOR	SAP2420	1
21	HEATER ELEMENT COVER - LONG BENCH	SAP70587	1
22	HEATER ELEMENT COVER - SHORT BENCH	SAP70586	1
23	HEATER ELEMENT COVER - 300W LEFT BACK WALL	SAP70584	1
24	HEATER ELEMENT COVER - 300W RIGHT BACK WALL	SAP70584	1
25	HEATER ELEMENT COVER - 225W RIGHT BACK WALL	SAP70585	1
26			1
26 27	HEATER ELEMENT COVER - 225W LEFT BACK WALL	SAP70585	1
	HEATER ELEMENT COVER - 180W FLOOR	SAP70589	
28	HEATER ELEMENT COVER - 80W FLOOR	SAP70589	1
29	DOOR HANDLE	SAP2413	1 SET
30	2" (50MM) SCREW	SAP2411	8
30	1-1/2" (40MM) SCREW	SAP2411	10
30	1-1/8" (30MM) SCREW	SAP2411	8
30	3/4" (20MM) SCREW	SAP2411	35
31	OXYGEN IONIZER	SAP2409	1
32	BACKRESTS	SAP2412	4
33	MAGAZINE RACK	SAP2414	1
34	CUP HOLDERS	SAP2444	2
35	DOUBLE TOWEL HOOK	SAP2460	1
*	GLASS DOOR	SAP24574	1
*	DOOR MAGNET	SAP25371	2
*	DOOR HINGE	SAP24151	2
*	GLASS CLIP	SAP2537	2
*	BUCKLES	SAP2607	9
*	VENTILATION COVER	SAP70583	1
*	MAIN POWER CABLE	SAP2704	1
*	POWER BOX	SAP24071	1
*	POWER SUPPLY RECEPTACLE	SAP24073	1
*	CIRCUIT BOARD	SAP2428	1
*	25 AMP OVERCURRENT PROTECTOR	SAP2530	1
*	TEMPERATURE SENSOR	SAP25314	1
*	CONTROL PANEL	SAP2406	1
*	COLOR THERAPY CONTROL PANEL	SAP3112	1
*	SPEAKERS	SAP2416	2
*	INTERIOR LIGHTS	SAP2604	4
*	EXTERIOR LIGHTS	SAP2604	2
*	COLOR THERAPY LIGHT	SAP2410	1
*	COLOR THERAPY LIGHT WOODEN FRAME	SAP2417	1
		SAP7105	

## **PARTS SCHEMATIC**

### **SA2420DX**

This drawing is for illustrative purposes only. It will not match your sauna exactly, but will indicate the location of similar parts. Illustrations are not to scale.




## **SAUNA ASSEMBLY INSTRUCTIONS**

1. Begin assembly by determining an appropriate location for your sauna - see ASSEMBLY TIPS & WARNINGS (Page 3) for details. Attach the FRONT PANEL to the FLOOR by lining up the FRONT PANEL with the groove in the front of the FLOOR.



2. Attach the LEFT PANEL to the FRONT PANEL by aligning the hooks and sliding the LEFT PANEL down, locking it into place.



3. Attach the RIGHT PANEL to the FRONT PANEL by aligning the hooks and sliding the RIGHT PANEL down, locking it into place.



4. Attach the LEFT BACK PANEL to the FLOOR. Buckle the LEFT BACK PANEL to the LEFT PANEL.





5. Attach the RIGHT BACK PANEL to the FLOOR. Buckle the RIGHT BACK PANEL to the RIGHT PANEL and to the LEFT BACK PANEL.



6. Attach the FLOOR HEATER to the FLOOR with 1-1/2" SCREWS. Connect the heater plug.



7. Slide the LONG BENCH HEATER PANEL into place between the LEFT BACK PANEL and RIGHT PANEL. Connect the heater plug. Note: It may be necessary to unbuckle the RIGHT PANEL from the RIGHT BACK PANEL in order to slide the LONG BENCH HEATER PANEL into place.





8. Slide the SHORT BENCH HEATER PANEL into place between the LONG BENCH HEATER PANEL and LEFT PANEL. Connect the heater plug. Note: Make sure the FLOOR HEATER cable is placed through the groove in the bottom of the SHORT BENCH HEATER PANEL.



9. Attach LONG BENCH SEAT with 2" SCREWS.



10. Attach SHORT BENCH SEAT with 2" SCREWS.



11. Lift the ROOF above the sauna, feeding the control panel and heater cables through the corresponding holes. Feed the cables for the MP3 PLAYER through the hole in the bottom of the ROOF. Secure the ROOF to the sauna with 1-1/8" SCREWS. Connect the control panel and heater plugs.



12. Feed the main power cable through the hole in the ROOF and plug it securely into the receptacle on the back of the POWER SUPPLY BOX. Secure the ROOF COVER with 3/4" SCREWS.



13. Attach the DOOR HANDLE to the GLASS DOOR.




14. Attach the MAGAZINE RACK with 1-1/2" SCREWS. Attach the CUP HOLDERS with 3/4" SCREWS. Attach the DOUBLE TOWEL HOOK with 3/4" SCREWS.





**NOTE:** A sticker indicates the optimal position for these accessories, but attaching them is optional. Consider the position carefully before driving any screws into the sauna interior.

15. Attach the COLOR THERAPY CONTROL PANEL into the designated position with 2" SCREWS.



16. Remove the back cover of the OXYGEN IONIZER by turning is as indicated. Unwrap and install the fragrance patch, the reattach the back cover. Attach the OXYGEN IONIZER in the designated position with 3/4" SCREWS. Plug the power cable into the OXYGEN IONIZER.



17. Plug the main power cable into a dedicated outlet. Note: No other appliances should share the same outlet with this sauna.

## **CONGRATULATIONS!**

The assembly of your sauna is now complete.

Please review the Assembly Tips & Warnings (Page 3) and Health & Safety Warnings (Page 4) before using your sauna.

To ensure years of trouble-free use, follow the Cleaning & Maintenance (Page 24) guidelines carefully.

## **CONTROL PANEL INSTRUCTIONS**

Note: The sauna controls are the same for both the interior and exterior Control Panels.

- 1. Press POWER to turn ON the sauna.
- 2. Set the desired TEMPERATURE with the (+) and (-) buttons.
- 3. Press and hold both (+) and (-) to switch between °F (Fahrenheit) and °C (Celsius).
- 4. Set the desired TIME with the (+) and (-) buttons.
- 5. Press LIGHT to turn on or off the inside light.
- 6. When the TIME reaches 00, the heaters will turn OFF automatically.
- 7. After your sauna session, press POWER to turn off the sauna.





## **MP3 PLAYER INSTRUCTIONS**

1. Press the "POWER" button on the MP3 player. Press the "MODE" button until "AUX" appears on the screen. Other "MODE" options include the radio, USB, and the SD card slot.





A. Select "SETTINGS" on the phone



and get "CONNECTED"

B. Select "BLUETOOTH™"



and get "CONNECTED"

C. Select "SAUNA"



D. Select your music app of choice



E. Select a song to play



## TROUBLESHOOTING GUIDE

#### **WARNING!**

- Always unplug the sauna and allow it to cool down before performing any maintenance.
- Repairs to the electrical components of the sauna should only be performed by a qualified service technician.
- Unauthorized repairs or alterations will void the manufacturer's warranty.

#### PROBLEM

#### THERE IS NO POWER TO THE SAUNA

- 1. Check that the main power cable is plugged into the wall outlet.
- Solution
- 2. Check that the circuit breaker for the outlet has not tripped. If the breaker has tripped, check that the amperage of the breaker is appropriate for your sauna.
- 3. Check all connections to the power supply box.
- 4. Check for damage to the main power cable; replace if necessary.
- 5. Replace the power supply box, if necessary.

#### **PROBLEM**

#### **ONE HEATER DOES NOT WORK**

Solution

- 1. Check that all the connections are tight.
- 2. Replace the heater element.

#### **PROBLEM**

#### NONE OF THE HEATERS WORK

Solution

- 1. Check that all the connections are tight.
- 2. Replace the heater circuit board, if necessary.

#### **PROBLEM**

#### THE CONTROL PANEL DOES NOT WORK

- 1. Check that all the connections are tight.
- 2. If the numbers are scrambled or the buttons are unresponsive, replace the control panel.

#### Solution

3. If the temperature indicator does not work or reads "-" or "EP", replace the control panel.

#### **PROBLEM**

#### THE LIGHTS ARE NOT WORKING

- 1. Check that all the connections are tight.
- Solution
- 2. If one light does not work, replace the light fixture.
- 3. If neither the lights or the radio are working, replace the power supply box.

## **TROUBLESHOOTING GUIDE (CONT.)**

#### PROBLEM

#### THE SPEAKERS ARE NOT WORKING

- 1. Check that the volume is not turned all the way down and that the fader control is set correctly.
- 2. Check that all the connections are tight.

Solution

3. Replace the speaker, if necessary.

#### **PROBLEM**

#### THE COLOR THERAPY LIGHTS ARE NOT WORKING

Solution

- 1. Check that all the connections are tight.
- 2. Replace the color therapy light or control panel, if necessary.

## **SAUNA USE DISCLAIMER**

Always consult a health care provider who is knowledgeable in sauna use before using a sauna. Saunas are powerful devices and monitoring your progress by a professional that is trained in sauna use is always advisable. Variables of sauna therapy such as the health condition of the user, duration of sauna therapy, proper hydration, and electrolyte and mineral balance, must be properly considered and heeded before proceeding with sauna therapy. Blue Wave's products are not registered with the United States Food and Drug Administration (FDA) as medical devices. Consult your licensed health care provider to see if our saunas are right for you. Blue Wave Products and/or its partners, associates, etc. are not liable for the use of Blue Wave's products nor any incidental or consequential damages. Under no circumstances shall Blue Wave Products or any of its representatives be held liable for injury to any persons or damage to any property. Some states do not allow exclusion or limitation of incidental or consequential damages, so the above limitations or exclusions may not apply to you. The FDA requires us to inform you that this product is not intended to diagnose or treat any disease or medical problem and is not a substitute for regular medical care from a licensed health care provider.

### **ENJOYING YOUR SAUNA**

- 1. Prior to initial use, wipe down all interior surfaces of the sauna with a damp cloth.
- 2. Turn on the sauna and set the temperature to 104°F for one hour to burn off any factory dust.
- 3. Always drink plenty of water before, during, and after your sauna session to stay properly hydrated.
- 4. A normal sauna session should last 30 minutes or less.
- 5. Allow approximately 20 or 30 minutes for the sauna to warm up before entering.
- 6. Perspiration will begin within 15 to 25 minutes after entering the sauna.
- 7. Limit the use of lotions or oils on your body while using your sauna. These products can block your pores and limit perspiration, decreasing the effectiveness of your sauna session.
- 8. For spot treatment of a particular area, position that body part closer to the heater, allowing for deeper heating in that area.
- 9. During your sauna session, place towels on the bench seats and on the floor to absorb perspiration and maintain the cleanliness of your sauna.
- 10. Towel off excess perspiration during your sauna session to help your body perspire more freely.
- 11. Open the ceiling vent or the front door to allow fresh air into your sauna.
- 12. Allow your body to cool down following your sauna session, then rinse the perspiration off your body in a warm shower.

## **CLEANING & MAINTENANCE**

- 1. Always unplug the sauna and allow it to cool down before performing any cleaning or maintenance.
- 2. Use furniture polish or furniture oil when cleaning the sauna exterior.
- 3. The sauna interior surfaces should only be wiped down with a damp cloth. Do NOT use chemicals, abrasive cleaners, or solvents on the unfinished interior wood.
- 4. As with all natural wood products, variations in the color and the grain as well as irregularities such as knots and fine cracks may be present. These characteristics are a part of the natural beauty of the wood and should not be considered defective.

### **SAUNA WARRANTY REGISTRATION CARD**

- 1. This sauna has a 7-Year Limited Warranty against defects in material and workmanship from date of purchase. To receive the warranty, the card below must be completely filled out and returned within 30 days from the date of purchase. This 7-Year Limited Warranty covers the wood structure\*. Heating elements and all electronics are covered by a 5-Year Limited Warranty. The radio/CD player (if included with your sauna) is covered by a limited 1-Year Warranty. The light bulbs and light fixtures are covered for 90 days.
- 2. This product is intended to be utilized for private, non-commercial use. Blue Wave Products' sauna must be used as directed in the Product Operation Manual. Utilization of non-Blue Wave Products replacement parts or repairs which are not done by or under the direction of Blue Wave Products shall also void any warranties/guarantees, expressed or implied.
- 3. This warranty does not cover defects or damage due to improper installation, alteration, accident, installation of unauthorized parts, or any other event beyond the control of the Blue Wave Products. Defects or damage resulting from misuse, abuse, or negligence will void this warranty. This warranty does not cover scratching or damage that may result from normal usage.
- 4. Please notify Blue Wave Products in advance of any sauna warranty claim prior to shipping the sauna back. Contact our warranty claim department at **warranty@bluewaveproducts.com**. This warranty becomes valid at time of purchase and terminates either by specified time frame listed above, owner transfer, or relocation.
- 5. This warranty is nontransferable and is expressly limited to the repair or replacement of the defective product. During the warranty period, Blue Wave Products shall repair or replace defective parts at no cost to the purchaser. Shipping charges and insurance are not covered and are the responsibility of the purchaser. Labor charges and related expenses for removal, installation, or replacement of the product or components are not covered under this warranty.
- 6. If the warranty claim department determines that the item must be returned, it must be returned with freight prepaid and a receipt showing date of purchase, purchase price, and the dealer from which the sauna was purchased. **No warranty claim will be honored without a receipt.**
- 7. Warranty claims will only be resolved with the repair of the current product or shipment of a replacement product or parts at the sole discretion of Blue Wave Products. NO REFUNDS will be given.
- 8. Blue Wave Products reserves the right to make substitutions to warranty claims if parts are unavailable or obsolete.
- 9. Blue Wave Products shall not be liable for loss of use of the product or other consequential or incidental costs, expenses, or damages incurred by the consumer of any other use. The user assumes all risk of injury resulting from the use of this product.
- 10. Improper installation, misuse, or damages resulting from acts of nature will render this warranty null and void.
- 11. This warranty is in lieu of all other warranties expressed or implied and no responsibility is assumed for future damage due to misuse. This sauna is intended for INDOOR USE ONLY outdoor installation of the sauna WILL VOID THE WARRANTY. Additional actions that will void the warranty are: Use of lacquer or paints on any part of the sauna, placing the sauna on a non-approved surface, and using it outdoors.
- \* Surface cracks are NOT considered defects in material or workmanship, as they are normal characteristics of all wood. This includes minor cracks due to wood expansion and contraction. Note: since the wood used in construction has been kiln dried, a certain amount of expansion and contraction is expected in the wood within a sauna environment. Also, over time the sauna wood may darken or change color tones. This color change is considered normal aging and is not covered under warranty.

## **SAUNA WARRANTY REGISTRATION CARD (CONT.)**

To send in this warranty card, fill it out, detach it, and mail it to the following address:

ATTN: Heatwave Sauna Warranty
Blue Wave Products
101 N. Raddant Rd.
Batavia, IL 60510

	arranty information or anty@bluewaveprodu		Consumer Hotline 1-800-759-0	)977 or
}<-		···· <del>}&lt;</del>		
	SAUNA WAR	RRANTY REGISTE	RATION FORM	
Date Purchas	ed:/	/		
Name:				
Address:				
City/State/Zip	o:			
Phone: (	)	Email:		
Purchases fro	m:			
Item Number	~:	Purchase	Price:	

To ensure product warranty, complete all information and mail this card within 30 day of purchase.